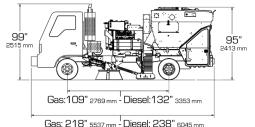



- High Corrosion & Abrasion Resistance
- Increased Water Capacity
- Extended 6'6" Dumping Height
- WhisperWheel Fan Technology

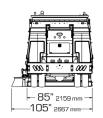
- Large Separate Cleanout Door
- Ground Level Cleanout Door Lift
- All LED Lighting
- 68 HP Tier 4 Final Engine

800.879.7933 www.schwarze.com

SuperVac **Gale Force**







*TYPICAL MEASUREMENTS SHOWN, EXACT DIMENSIONS DEPENDING ON OPTIONS AND TRUCK MANUFACTURER

GENERAL SPECIFICATIONS

Total empty weight
Overall width
Overall length
Overall height
Wheelbase
Turning radius
Sweeping width [Head only]
Sweeping width [1 broom]
Sweeping width [2 brooms]

STANDARD ENGINE

Manufacturer 1

Displacement

Cooling system

Safety shutdown

Instrumentation

DEBRIS HOPPER

Volumetric Capacity

Construction

Dumpina

Controls

Dump door

Inspection doors

Dumping height

Dust separator

Dump angle

Intake tube

Air cleanér

Brake horsepower

10,480 lb (4753.64 kg) 85 in (2159 mm) 238 in (6045 mm) 99 in (2515 mm) 132.5 in (3365 mm) 20 ft curb to curb 82 in (2083 mm) 103 in (2617 mm) 124 in (3150 mm)

QSF2.8 diesel Tier 4F

dry-type with restriction

indicator; centrifugal

Three-point automatic

tachometer: hourmeter:

voltmeter; temperature;

4.5 cu yd. (3.4 cu m)

(A36 carbon optional)

Twin cylinder hydraulic

1xper side (10in x 24in)

Hvdraulic to the rear

Stainless steel*

In cab

88 degrees

Centrifugal Bolt-in AR steel

77in

171 cu in (2.8 L)

74 @ 2500 rpm

Liquid-cooled

Dual element.

pre-cleaner

Digital display

oil pressure.

Cummins

DUST CONTROL SYSTEM

Pump
Capacity
Tank construction

Filtration Nozzles

TOOL STORAGE

Optional tank

Location Tv
Capacity 1
Latches Lc
Shovel rack 2

Two at rear of sweeper 17.25 cu ft (0.489 m³) Lockable and adjustable 2 x 2 inch tubes side to side

Heavy duty

Polvethylene

side broom

45 gal

electric diaphraam

65 gal (Gas chassis)

Hopper; pickup head;

130 gal (Diesel chassis);

Cleanable 50 mesh filter

HYDRAULIC SYSTEM

Type
Capacity
Drive
Filtration
Hoses

Fixed-displacement gear pump 15 gal (57 L) Direct mount to engine 10 micron element Rough-service double wire

CONTROL SYSTEM

Location Switches Labeling Throttle Vacuum enhancer

Gauges

In cab Heavy-duty rocker International symbol Electronic

Electronic
Electric actuator
with indicator
Tachometer; hour-meter;

oil pressure; water temperature

SWEEPER WARRANTY

- 12 months / 1200 hours
- 60 month limited on hydraulics

PICKUP HEAD

Type
Suction side
Suspension
Construction

Width Suction diameter Blast diameter Skids

Rubber flaps

SIDE BROOM

Type Diameter Drive

Speed Segments

Variable 4 x bolt-on disposable

Blast to suction

lateral transfer

Left (Driver side)

formed channel

82 in (2083 mm)

10 in (254 mm)

10 in (254 mm)

2 x front: 1 x rear

Vertical steel digger

Direct-drive hydraulic

39 in (991 mm)

WhisperWheeltm

30 in (762 mm)

Radial pressure

Banded belt

backward incline

Hardox AR steel

Less than 1.5 grams

Bolt-in corded rubber

torque motor

side plates

4 x adjustable springs

Single piece A36 steel

Carbide on adjustable

FAN SYSTEM
Design
Diameter
Type

Drive Construction Balance Housing liner

CHASSIS (PRIMARY)

Make Model Type GVWR/GCWR

Engine

Transmission

Frame Tires Wheels

vvneeis Brakes Steering

Electrical

Alternator Batteries Exhaust NPR HD Cab-over engine (COE) 14,500 lb / 20,500 lb

Isuzu

(5152 kg / 9298 kg)
Diesel 215 hp turbo
charged 4HK1-TC
6 speed automatic
with double overdrive

11.89 cu in section modulus

modulus
215/85R-16E [10 ply]
6 hole steel disc
Vacuum / hydraulic

with 4 channel ABS Integral hydraulic with tilt & telescopic 12 volt

12 volt 140 amp Dual 750 cca Vertical

Vertic

PAINT

Hopper DuPont Imron Elite
Underbody Textured black urethane

SAFETY EQUIPMENT

- Hopper safety props
- 4 way LED flashing lights
- Dual rear facing strobes
 Rear view camera system
- Back-up alarm
- Optional: strobes; beacons; arrow boards

Note: design and specifications subject to change without notice.

Schwarze parking lot sweepers are guaranteed to be free from defects due to faulty materials and / or workmanship for a period of 12 months, or 1200 hours. Liability is limited to replacement or repair of defective part(s) at factory or authorized dealer. The standard warranties of the chassis and auxiliary engine manufacturer shall apply.



Affiliates:







Also Available from Schwarze Industries, Inc:



















© 2022 Schwarze Industries 1055 Jordan Road Huntsville, AL 35811 800.879.7933 An Alamo-Group Company

